



Semi-Annual Financials and Other Information

Quadratic Interest Rate Volatility and Inflation Hedge ETF Quadratic Deflation ETF

Table of Contents

Fund shares may only be purchased or redeemed from a Fund in Creation Unit aggregations. Investors who cannot transact in Creation Units of a Fund's shares must buy or sell Fund shares in the secondary market at their market price, which may be at a premium or discount to a Fund's net asset value, with the assistance of a broker. In doing so, the investor may incur brokerage commissions and may pay more than net asset value when buying Fund shares and receive less than net asset value when selling Fund shares.

Quadratic Interest Rate Volatility and Inflation Hedge ETF

	Shares	Value
EXCHANGE-TRADED FUND — 81.2% Schwab US TIPS ETF (A)	11,431,409	\$ 613,066,465
(Cost \$699,816,179)		613,066,465
PURCHASED OPTIONS(B) - 11.8%		
TOTAL PURCHASED OPTIONS		
(Cost \$153,562,500)		89,045,702
TOTAL INVESTMENTS — 93.0%		
(Cost \$853,378,679)		702,112,167
OTHER ASSETS LESS LIABILITIES - 7.0%		52,807,168
NET ASSETS - 100%		\$ 754,919,335

⁽A) For financial information on the Schwab US TIPS ETF, please go to the Commission's website at http://www.sec.gov.

A list of open option contracts held by the Fund as of September 30, 2024 was as follows:

Danadatian	0	Number of	Notional	Exercise	Expiration	Manhat Value		
Description	Counterparty	Contracts^	Amount†	Price	Date	Market Value		
PURCHASED OPTIONS – 11.8%								
Call Options								
CMS 10Y - 2	Y Morgan Stanley	300,000\$	13,837,500	0.10%	07/15/26	\$ 12,747,770		
CMS 10Y - 2	Y Goldman Sachs	350,000	18,637,500	0.08	09/17/25	12,515,462		
CMS 10Y - 2	Y Nomura	500,000	23,750,000	0.05	04/08/26	21,798,633		
CMS 10Y - 2	Y Goldman Sachs	300,000	14,250,000	0.20	04/14/27	12,269,651		
CMS 10Y - 2	Y Morgan Stanley	250,000	10,937,500	0.03	01/28/26	10,830,516		
CMS 10Y - 2	Y Morgan Stanley	200,000	9,500,000	0.28	12/09/26	7,091,764		
CMS 10Y - 2	Y Nomura	200,000	7,600,000	0.13	06/25/25	5,620,032		
CMS 10Y - 2	Y Goldman Sachs	400,000	18,200,000	0.27	03/13/25	5,122,219		
CMS 10Y - 2	Y Morgan Stanley	1,075,000	36,850,000	0.30	11/13/24	1,049,655		
Total Purcha	sed Options	<u>\$</u>	153,562,500			\$ 89,045,702		

t Represents cost.

The following summarizes the market value of the Fund's investments and other financial instruments used as of September 30, 2024, based on the inputs used to value them:

Investments in Securities	Level 1	Level 2	Level 3	Total
Exchange-Traded Fund	\$ 613,066,465	\$ _	\$ _	\$ 613,066,465
Purchased Options	_	89,045,702	_	89,045,702
Total Investments in Securities	\$ 613,066,465	\$ 89,045,702	\$ _	\$ 702,112,167

Amounts designated as "-" are \$0.

See "Glossary" for abbreviations.

⁽B) Refer to option table below.

[^] Value equals 10,000 x Number of Contracts x Market Price

Quadratic Deflation ETF

	Shares	Value
EXCHANGE-TRADED FUND — 82.2% Vanguard Long-Term Treasury ETF (A)	298,916	\$ 18,395,291
(Cost \$26,903,913)		18,395,291
PURCHASED OPTIONS(B) — 5.6%		
TOTAL PURCHASED OPTIONS		
(Cost \$2,008,000)		 1,243,566
TOTAL INVESTMENTS — 87.8%		
(Cost \$28,911,913)		 19,638,857
OTHER ASSETS LESS LIABILITIES - 12.2%		 2,740,273
NET ASSETS - 100%		\$ 22,379,130

⁽A) For financial information on the Vanguard Long-Term Treasury ETF, please go to the Commission's website at http://www.sec.gov.

A list of open option contracts held by the Fund as of September 30, 2024 was as follows:

Counterparty	Number of Contracts [^]	Notional Amount†	Exercise Price	Expiration Date	Ma	arket Value
ONS - 5.6%		-				
Goldman Sachs	25,000\$	825,000	0.33%	09/24/25	\$	856,442
Nomura	8,000	340,000	0.25	08/12/26		298,363
Goldman Sachs	15,000	843,000	(0.30)	03/12/25	<u>_</u>	88,761 1,243,566
	ONS – 5.6% Goldman Sachs Nomura Goldman Sachs	ONS – 5.6% Goldman Sachs 25,000 \$ Nomura 8,000	ONS - 5.6% Goldman Sachs 25,000\$ 825,000 Nomura 8,000 340,000 Goldman Sachs 15,000 843,000	ONS - 5.6% Goldman Sachs 25,000\$ 825,000 0.33% Nomura 8,000 340,000 0.25 Goldman Sachs 15,000 843,000 (0.30)	ONS - 5.6% Goldman Sachs 25,000\$ 825,000 0.33% 09/24/25 Nomura 8,000 340,000 0.25 08/12/26 Goldman Sachs 15,000 843,000 (0.30) 03/12/25	ONS - 5.6% Goldman Sachs 25,000\$ 825,000 0.33% 09/24/25 \$ Nomura 8,000 340,000 0.25 08/12/26 Goldman Sachs 15,000 843,000 (0.30) 03/12/25

[†] Represents cost.

⁽B) Refer to option table below.

[^] Value equals 10,000 x Number of Contracts x Market Price

Schedule of Investments (Unaudited) September 30, 2024

Quadratic Deflation ETF (concluded)

The following summarizes the market value of the Fund's investments used as of September 30, 2024, based on the inputs used to value them:

Investments in Securities	Level 1	Level 2	Level 3	Total
Exchange-Traded Fund	\$ 18,395,291	\$ _	\$ _	\$ 18,395,291
Purchased Options	_	1,243,566	_	1,243,566
Total Investments in Securities	\$ 18,395,291	\$ 1,243,566	\$ 	\$ 19,638,857

Amounts designated as "-" are \$0.

See "Glossary" for abbreviations.

Schedule of Investments (Unaudited) September 30, 2024

Glossary (abbreviations which may be used in preceding Schedule of Investments):

Fund Abbreviations

CMS — Constant Maturity Swap

ETF – Exchange-Traded Fund

Statements of Assets and Liabilities (Unaudited)

September 30, 2024

	Quadratic Interest Rate Volatility and Inflation Hedge ETF	Quadratic Deflation ETF
Assets:		
Investments at Value	\$ 702,112,167	\$ 19,638,857
Cash and Cash Equivalents	53,210,977	2,746,025
Dividend and Interest Receivable	216,228	12,600
Prepaid Expenses	7,007	287
Total Assets	755,546,379	22,397,769
Liabilities:		
Payable for Management Fees	621,290	18,423
Payable for Trustees' Fees	5,754	216
Total Liabilities	627,044	18,639
Net Assets	\$ 754,919,335	\$ 22,379,130
Net Assets Consist of:		
Paid-in Capital	\$ 984,917,563	\$ 39,028,200
Total Distributable Loss	(229,998,228)	(16,649,070)
Net Assets	\$ 754,919,335	\$ 22,379,130
Outstanding Shares of Beneficial		
Interest (unlimited authorization - no par value)	39,200,002	1,550,002
Net Asset Value, Offering and Redemption Price Per Share.	\$ 19.26	\$ 14.44
Cost of Investments	\$ 853,378,679	\$ 28,911,913

Statements of Operations (Unaudited)

For the period ended September 30, 2024

	Quadratic Interest Rate Volatility and Inflation Hedge ETF		Quad	dratic Deflation ETF
Investment Income:				
Dividend Income	\$	11,873,939	\$	415,267
Interest Income		1,304,249		103,191
Total Investment Income		13,178,188		518,458
Expenses:				
Management Fees†		3,477,641		128,704
Trustees' Fees		35,224		1,389
Insurance Expense		6,261		271
Total Expenses		3,519,126		130,364
Net Investment Income		9,659,062		388,094
Net Realized Gain (Loss) on:				
Investments		(555,967)		(2,702,364)
Purchased Options		(41,825,000)		(943,500)
Net Realized Loss		(42,380,967)		(3,645,864)
Net Change in Unrealized Appreciation (Depreciation) on:				
Investments		16,567,673		3,330,765
Purchased Options		40,744,984		(665,654)
Net Change in Unrealized Appreciation (Depreciation)		57,312,657		2,665,111
Net Realized and Unrealized Gain (Loss)		14,931,690		(980,753)
Net Increase (Decrease) in Net Assets Resulting from				
Operations	\$	24,590,752	\$	(592,659)

[†] See Note 4 in Notes to Financial Statements.

	Quadratic Interest Rate Volatility and Inflation Hedge ETF				
	Period Ended September 30,	v			
	2024 (unaudited)	Year Ended March 31, 2024			
Operations:	(ullaudited)	31, 2024			
Net Investment Income	\$ 9,659,062	\$ 14,962,477			
Net Realized Loss	(42,380,967				
Net Change in Unrealized Appreciation (Depreciation)	57,312,657	, , , , ,			
Net Increase (Decrease) in Net Assets Resulting from					
Operations	24,590,752	(113,701,409)			
Distributions:	(12,732,437				
Return of Capital		(31,848,020)			
Issued	131,370,583	449,171,784			
Redeemed	(178,808,204	(299,178,909)			
Increase (Decrease) in Net Assets from Capital Share					
Transactions	(47,437,621				
Total Increase (Decrease) in Net Assets	(35,579,306	4,443,446			
Net Assets:					
Beginning of Year/Period	790,498,641				
End of Year/Period	\$ 754,919,335	\$ 790,498,641			
Share Transactions:					
Issued	6,950,000	21,650,000			
Redeemed	(9,450,000	(14,625,000)			
Net Increase (Decrease) in Shares Outstanding from Share					
Transactions	(2,500,000	7,025,000			


⁽¹⁾ Includes transaction costs related to creations and redemptions.

Amounts designated as "—" are \$0.

	Quadratic Deflation ETF				
	Sept	iod Ended tember 30, 2024 naudited)		Ended March 31, 2024	
Operations:					
Net Investment Income	\$	388,094 (3,645,864)	\$	1,452,627 (3,072,957)	
Net Change in Unrealized Appreciation (Depreciation)		2,665,111		(1,639,460)	
Net Decrease in Net Assets Resulting from Operations		(592,659)		(3,259,790)	
Distributions:		(454,275)		(2,094,154)	
Return of Capital			_	(271,781)	
Capital Share Transactions: ⁽¹⁾					
Issued		-		109,412,230	
Redeemed		(6,589,979)		(162,408,103)	
Decrease in Net Assets from Capital Share Transactions .		(6,589,979)	_	(52,995,873)	
Total Decrease in Net Assets		(7,636,913)	_	(58,621,598)	
Net Assets:		00 040 040		00 007 044	
Beginning of Year/Period		30,016,043		88,637,641	
End of Year/Period	\$	22,379,130	<u>\$</u>	30,016,043	
Share Transactions:					
Issued		_		7,125,000	
Redeemed		(450,000)		(10,725,000)	
Net Decrease in Shares Outstanding from Share					
Transactions		(450,000)		(3,600,000)	

⁽¹⁾ Includes transaction costs related to creations and redemptions.

Amounts designated as "—" are \$0.



Financial Highlights

Selected Per Share Data & Ratios For the Periods Ended September 30, 2024 (Unaudited) For the Years/Periods Ended March 31

For a Share Outstanding Throughout Each Period

	Net Asset Value, Beginning of Period (\$)	Net Investment Income (Loss) (\$)*	Net Realized and Unrealized Gain (Loss) on Investments (\$)	Total from Operations (\$)	Distribution from Net Investment Income (\$)	Return of Capital (\$)
Quadratic Interest Ra	te Volatility an	d Inflation Hedge	e ETF			
2024***	18.96	0.26	0.38	0.64	(0.34)	_
2024	22.67	0.36	(3.32)	(2.96)	-	(0.75)
2023	25.53	1.15	(3.16)	(2.01)	_	(0.85)
2022	28.47	0.93	(2.84)	(1.91)	(0.82)	(0.21)
2021	25.97	(0.02)	3.51	3.49	(0.90)	(0.09)
2020(1)	25.00	0.17	1.54	1.71	(0.51)	(0.23)
Quadratic Deflation E	TF					
2024***	15.01	0.22	(0.53)	(0.31)	(0.26)	_
2024	15.83	0.37	(0.55)	(0.18)	(0.57)	(0.07)
2023	25.74	0.29	(3.79)	(3.50)	(6.41)	_
2022(2)	25.00	0.03	1.21(3)	1.24	(0.50)	_

- Per share data calculated using average shares method.
- ** Total return is based on the change in net asset value of a share during the year or period and assumes reinvestment of dividends and distributions at net asset value. Total return is for the period indicated and periods of less than one year have not been annualized. The return shown does not reflect the deduction of taxes that a shareholder would pay on Fund distributions or the redemption of Fund shares. Excludes effects of standard creation and redemption transaction fees associated with creation units.
- ***For the six-month period ended September 30, 2024.
- During the periods, certain fees were waived. (See Note 3 in the Notes to Financial Statements).
- † Annualized.
- †† Portfolio turnover rate is for the period indicated and periods of less than one year have not been annualized. Excludes effect of in-kind transfers.
- † The ratios of expenses and net investment income/(loss) to Average Net Assets reflect the expenses and net investment income/(loss), respectively, for the year/period as reported in the Statements of Operations and do not reflect the Fund's proportionate share of the income and expenses from investments in other investment companies.
- (1) The Fund's inception date was on May 13, 2019.
- (2) The Fund's inception date was on September 20, 2021.
- (3) Realized and unrealized gains and losses per share are balancing amounts necessary to reconcile the change in net asset value per share for the period, and may not reconcile with the aggregate gains and losses in the Statement of Operations due to share transactions for the period.

Amounts designated as "-" are \$0 or have been rounded to \$0.

Total from Distributions (\$)	Net Asset Value, End of Period (\$)	Total Return (%)**	Net Assets, End of Period (\$)(000)	Ratio of Expenses to Average Net Assets (%)	Ratio of Expenses to Average Net Assets (Excluding Waivers, as applicable) (%)	Ratio of Net Investment Income (Loss) to Average Net Assets (%)	Portfolio Turnover (%)
(0.34)	19.26	3.43	754,919	1.00 [†]	1.00 [†]	2.74 [†]	_††
(0.75)	18.96	(13.30)	790,499	1.00‡	1.00‡	1.71 [‡]	-
(0.85)	22.67	(7.95)	786,055	1.00‡	1.00‡	4.82 [‡]	-
(1.03)	25.53	(6.88)	1,737,542	0.98 [‡]	0.99‡	3.38 [‡]	-
(0.99)	28.47	13.65	2,629,858	0.94 [‡]	0.99 [‡]	$(0.06)^{\ddagger}$	-
(0.74)	25.97	6.95	100,647	0.97†‡	1.02 ^{†‡}	0.78†‡	_††
(0.26)	14.44	(2.05)	22,379	1.00^{\dagger}	1.00 [†]	2.98†	_††
(0.64)	15.01	(1.08)	30,016	0.98 [‡]	1.00 [‡]	2.48 [‡]	-
(6.41)	15.83	(12.08)	88,638	0.95‡	1.00‡	1.37 [‡]	-
(0.50)	25.74	4.97	138,994	0.94†‡	0.99†‡	0.24†‡	_††

1. ORGANIZATION

KraneShares Trust (the "Trust") is a Delaware Statutory Trust formed on February 3, 2012. The Trust is registered under the Investment Company Act of 1940, as amended (the "Investment Company Act"), as an open-end management investment company. As of September 30, 2024, the Trust had twenty-nine operational series. The financial statements herein and the related notes pertain to the Quadratic Interest Rate Volatility and Inflation Hedge ETF and the Quadratic Deflation ETF, (each, a "Fund" and collectively, the "Funds"). The Funds are non-diversified Funds, as defined under Section 5(b)(1) of the Investment Company Act. Krane Funds Advisors, LLC ("Krane" or the "Adviser"), a Delaware limited liability company, serves as the investment adviser for the Funds and is subject to the supervision of the Board of Trustees (the "Board"). Quadratic Capital Management LLC ("Quadratic" or "Sub-Adviser") serves as the sub-adviser to the Funds and is responsible for the day-to-day management of the Funds.

China International Capital Corporation (USA) Holdings Inc., a wholly-owned, indirect subsidiary of China International Capital Corporation Limited owns a majority stake in Krane. As of September 30, 2024, Central Huijin Investment Limited, a mainland Chinese-domiciled entity, and HKSCC Nominees Limited, held approximately 40.1% and 39.4%, respectively, of the shares of China International Capital Corporation Limited. Central Huijin Investment Limited is a wholly-owned subsidiary of China Investment Corporation, which is a mainland Chinese sovereign wealth fund. KFA One Holdings, LLC, located at 280 Park Avenue 32nd Floor, New York, New York, 10017, holds the remaining equity interests in Krane and Jonathan Krane, through his equity interests in KFA One Holdings, LLC, beneficially owns more than 10% of the equity interests in Krane.

Shares of the Funds are listed and traded on the NYSE Arca, Inc. (the "Exchange" or the "NYSE"). Market prices for Fund shares ("Shares") may be different from their net asset value ("NAV"). The Funds issue and redeem Shares on a continuous basis at NAV only in a large specified number of Shares each called a "Creation Unit". This does not mean, however, that individual investors will be able to redeem and purchase Shares directly with the series of the Trust. Only Authorized Participants can redeem and purchase Creation Units of Shares directly. Each Fund will issue and redeem Shares for a basket of securities and/or a balancing cash amount. Individual shares trade in the secondary market at market prices that change throughout the day.

As of September 30, 2024, all shares issued by the Funds were in Creation Units to Authorized Participants through primary market transactions (e.g., transactions directly with the Funds). However, the individual shares that make up those Creation Units are traded on the Exchange (i.e., secondary market transactions). Some of those individual shares have been bought and sold by persons that are not Authorized Participants. Each Authorized Participant has entered into an agreement with the Funds' Distributor.

The Quadratic Interest Rate Volatility and Inflation Hedge ETF is a fixed income ETF that seeks to hedge relative interest rate movements, whether these movements arise from falling short-term interest rates or rising long-term interest rates, and to benefit from market stress when fixed income volatility increases, while providing the potential for enhanced inflation-protected income. The Fund is actively managed and does not track an index. The Fund's investment in the Schwab US TIPS ETF represents greater than 75% of the Fund's total investments. For further financial information, available upon request, on the Schwab US TIPS ETF, please go to the Commission's website at https://www.sec.gov.

The Quadratic Deflation ETF is a fixed income ETF that seeks to benefit from lower growth, deflation, lower or negative long-term interest rates, and/or a reduction in the spread between shorter and longer term interest rates by investing in US Treasuries and options. The Fund is actively managed and does not track an index. The Fund's investment in the Vanguard Long-Term Treasury ETF represents greater than 75% of the Fund's total investments. For further financial information, available upon request, on the Vanguard Long-Term Treasury ETF, please go to the Commission's website at https://www.sec.gov.

2. SIGNIFICANT ACCOUNTING POLICIES

The following is a summary of the significant accounting policies followed by the Funds. The Funds are investment companies that apply the accounting and reporting guidance issued in Topic 946 by the U.S. Financial Accounting Standards Board ("FASB").

USE OF ESTIMATES — The preparation of financial statements in conformity with U.S. generally accepted accounting principles ("U.S. GAAP") requires management to make estimates and assumptions that affect the reported amounts of assets and liabilities and disclosure of contingent assets and liabilities at the date of the financial statements and the reported amounts of increases and decreases in net assets from operations during the reporting period. Actual results could differ from those estimates, and could have a material impact to the Funds.

SECURITY VALUATION — The NAV per share of each Fund is computed by dividing the value of the net assets of a Fund (i.e., the value of its total assets less total liabilities and withholdings) by the total number of shares of a Fund outstanding, rounded to the nearest cent. Expenses and fees, including without limitation, the management, administration and distribution fees, are accrued daily and taken into account for purposes of determining NAV. The NAV per share for each Fund normally is calculated by the Administrator (as defined below) and determined as of the regularly scheduled close of the normal trading on each day that the NYSE is scheduled to be open for business (normally 4:00 p.m., Eastern Time). Any assets or liabilities denominated in currencies other than the U.S. dollar are converted into U.S. dollars at the current market rates on the date of valuation as quoted by one or more sources.

Securities listed on a securities exchange (i.e. exchange-traded equity securities), market or automated quotation system for which quotations are readily available (except for securities traded on NASDAQ), including securities traded over the counter, are valued by independent pricing agents at the last reported sale price on the primary exchange or market (foreign or domestic) on which they are traded (or at the time as of which the Fund's NAV is calculated if a security's exchange is normally open at that time). If there is no such reported sale, such securities are valued at the most recently reported bid price. For securities traded on NASDAQ, the NASDAQ Official Closing Price will be used. If a security price cannot be obtained from an independent, third-party pricing agent, the Fund seeks to obtain bid and ask prices from two broker-dealers who make a market in the portfolio instrument and determines the average of the two.

If available, debt securities are priced based upon valuations provided by independent third-party pricing agents. Such values generally reflect the last reported sales price if the security is actively traded. The third-party pricing agents may also value debt securities at an evaluated bid price by employing methodologies that utilize actual market transactions, broker-supplied valuations, or other methodologies designed to identify the market value for such securities. Debt obligations with remaining maturities of sixty days or less may be valued at their amortized cost, which approximates market value.

The prices for foreign securities are reported in local currency and converted to U.S. dollars using currency exchange rates. The exchange rates used for valuation are captured as of the close of the London Stock Exchange each day normally at 4:00 p.m. Greenwich Mean Time.

The value of a swap contract is equal to the obligation (or rights) under the swap contract, which will generally be equal to the net amounts to be paid or received under the contract based upon the relative values of the positions held by each party to the contract as determined by the applicable independent, third party pricing agent.

Exchange-traded options, except as discussed below for FLEX options, are valued at the mean of their most recent bid and asked price, if available, and otherwise, long positions will be valued at the most-recent bid price, and short positions will be valued at the most-recent ask price. Over-the-counter ("OTC") options are valued based upon prices determined by the applicable independent, third party pricing agent. FLEX (short for flexible) options are normally valued using a model-based price provided by a third-party pricing vendor. On days when a trade in a FLEX option occurs, the trade price will be used to value such FLEX options in lieu of the model price.

Futures are valued at the settlement price established by the board of trade on which they are traded. Foreign currency forward contracts are valued at the current day's interpolated foreign exchange rate, as calculated using the current day's spot rate and the 30-, 60-, 90- and 180-day forward rates provided by an independent pricing agent. As of and during the period ended September 30, 2024, the Funds did not hold swaps, futures or foreign currency forward contracts.

Investments in open-end investment companies that do not trade on an exchange are valued at the end of day NAV per share. Investments in open-end investment companies that trade on an exchange are valued in the same manner as other exchange-traded equity securities (described above).

Investments for which market prices are not "readily available," or are not deemed to reflect current market values, or are debt securities where no evaluated price is available from third-party pricing agents pursuant to established methodologies, are fair valued in accordance with the Adviser's valuation policies and procedures approved by the Board. Some of the more common reasons that may necessitate that a security be valued using "fair value" pricing may include, but are not limited to: the security's trading has been halted or suspended; the security's primary trading market is temporarily closed; or the security has not been traded for an extended period of time.

In addition, a Fund may fair value its securities if an event that may materially affect the value of a Fund's securities that trade outside of the United States (a "Significant Event") has occurred between the time of the security's last close and the time that a Fund calculates its NAV. A Significant Event may relate to a single issuer or to an entire market sector, country or region. Events that may be Significant Events may include: government actions, natural disasters, armed conflict, acts of terrorism and significant market fluctuations. If Krane becomes aware of a Significant Event that has occurred with respect to a portfolio instrument or group of portfolio instruments after the closing of the exchange or market on which the portfolio instrument or portfolio instruments principally trade, but before the time at which a Fund calculates its NAV, it will notify the Administrator and may request that an ad hoc meeting of the Fair Value Pricing Committee be called.

With respect to trade-halted securities, the Adviser typically will fair value a trade-halted security by adjusting the security's last market close price by the security's sector performance, as measured by a predetermined index, unless Krane's Fair Value Pricing Committee determines to make additional adjustments.

Fair value pricing involves subjective judgments and it is possible that a fair value determination for a security is materially different than the value that could actually be realized upon the sale of the security or that another fund that uses market quotations or its own fair value procedures to price the same securities.

Trading in securities on many foreign exchanges is normally completed before the close of business on each Business Day (a "Business Day", as used herein, is any day on which the Exchange is open for business). In addition, securities trading in a particular country or countries may not take place on each Business Day or may take place on days that are not Business Days. Changes in valuations on certain securities may occur at times or on days on which a Fund's NAV is not calculated and on which Fund shares do not trade and sales and redemptions of shares do not occur. As a result, the value of a Fund's portfolio securities and the net asset value of its shares may change on days when share purchases or sales cannot occur. Fund shares are purchased or sold on a national securities exchange at market prices, which may be higher or lower than NAV. Transactions in Fund shares will be priced at NAV only if shares are purchased or redeemed directly from a Fund in Creation Units. No secondary sales will be made to brokers or dealers at a concession by the Distributor or by a Fund. Purchases and sales of shares in the secondary market, which will not involve a Fund, will be subject to customary brokerage commissions and charges.

In accordance with the authoritative guidance on fair value measurements and disclosure under U.S. GAAP, the Funds disclose the fair value of their investments in a hierarchy that prioritizes the inputs to valuation techniques used to measure the fair value. The objective of a fair value measurement is to determine the price that would be received to sell an asset or paid to transfer a liability in an orderly transaction between market participants at the measurement date (an exit price). Accordingly, the fair value hierarchy gives the highest priority to quoted prices (unadjusted) in active markets for identical assets or liabilities (Level 1) and the lowest priority to unobservable inputs (Level 3). The three levels of the fair value hierarchy are described below:

- Level 1 Unadjusted quoted prices in active markets for identical, unrestricted assets or liabilities that the Funds have the ability to access at the measurement date.
- Level 2 Other significant observable inputs (including quoted prices in non-active markets, quoted prices for similar investments, fair value of investments for which the Funds have the ability to fully redeem tranches at net asset value as of the measurement date or within the near term, and short-term investments valued at amortized cost).
- Level 3 Significant unobservable inputs (including the Fund's own assumptions in determining the fair value of investments, broker quotes, fair value of investments for which the Fund does not have the ability to fully redeem tranches at net asset value as of the measurement date or within the near term).

Investments are classified within the level of the lowest significant input considered in determining fair value. Investments classified within Level 3 whose fair value measurement considers several inputs may include Level 1 or Level 2 inputs as components of the overall fair value measurement. For details of the investment classification, refer to each Fund's Schedule of Investments.

FEDERAL INCOME TAXES — It is each Fund's intention to qualify or continue to qualify as a regulated investment company for federal income tax purposes by complying with the appropriate provisions of Subchapter M of the Internal Revenue Code of 1986, as amended, and to distribute annually all or substantially all of its taxable income and gains to shareholders. Accordingly, no provisions for federal income taxes have been made in the financial statements.

The Funds evaluate tax positions taken or expected to be taken in the course of preparing the Funds' tax returns to determine whether it is "more-likely-than-not" (i.e., greater than 50 percent) that each tax position will be sustained upon examination by a taxing authority based on the technical merits of the position. Tax positions not deemed to meet the more-likely-than-not threshold are recorded as a tax benefit or expense in the current year. The Funds did not record any tax provisions in the current period. However, management's conclusions regarding tax positions may be subject to review and adjustment at a later date based on factors including, but not limited to, examination by tax authorities (i.e., the last three tax year ends, as applicable), ongoing analysis of and changes to tax laws, regulations and interpretations thereof.

As of September 30, 2024, management of the Funds has reviewed all open tax years since inception and concluded that there is no tax liability resulting from unrecognized tax benefits relating to uncertain income tax positions taken or expected to be taken in future tax returns. The Funds are also not aware of any tax positions for which it is reasonably possible that the total amounts of unrecognized tax benefits will significantly change in the next twelve months.

SECURITY TRANSACTIONS AND INVESTMENT INCOME — Security transactions are accounted for on the trade date for financial reporting purposes. Costs used in determining realized gains and losses on the sale of investment securities are based on specific identification. Dividend income is recorded, net of any applicable withholding tax, on the ex-dividend date, or for certain foreign securities, when the information becomes available to the Funds. Interest income is recognized on the accrual basis from the settlement date and includes the amortization of premiums and the accretion of discount calculated using the effective interest method.

OPTIONS - The Quadratic Interest Rate Volatility and Inflation Hedge ETF purchases options seeking to benefit from relative interest rate movements, whether these movements arise from falling short-term interest rates or rising long-term interest rates (i.e., the spread between interest rates on U.S. interest rates and shorter-term interest widens), and to benefit from market stress when fixed income volatility increases. The Quadratic Deflation ETF purchases options seeking to benefit from relative interest rate movements, whether these movements arise from rising shortterm interest rates or falling long-term interest rates (i.e., the spread between interest rates on U.S. interest rates and shorter-term interest narrows). When each Fund purchases an option, the Fund pays a cost (premium) to purchase the option. The Funds' investments in options will be traded in the OTC market. OTC derivative instruments generally have more flexible terms negotiated between the buyer and the seller. These instruments would generally be subject to greater counterparty risk. Many of the protections afforded to exchange participants will not be available for OTC options and there is no daily price fluctuation limits. OTC instruments also may be subject to greater liquidity risk. Under the Funds' option contracts, the Funds pay upfront for the option contracts (i.e., the premium), and counterparties are not required to post variation margin. There is no potential additional cash outflow or future liability for the Funds under the options; the Funds' only potential loss on such options is the premium paid in advance. However, the Funds' options contracts are subject to counterparty risk, which is the risk of non-performance by an options counterparty. Such non-performance could result in a material loss to the Funds.

As of September 30, 2024, the Funds have open purchased option positions. Refer to each Fund's Schedule of Investments for details regarding open options as of September 30, 2024.

For the period ended September 30, 2024, the average monthly cost for purchased options in the Quadratic Interest Rate Volatility and Inflation Hedge ETF and Quadratic Deflation ETF was \$83,450,644 and \$1,714,344, respectively.

The following is a summary by counterparty of the market value of OTC financial derivative instruments and collateral (received)/pledged for each Fund as of September 30, 2024:

Quadratic Interest Rate Volatility and Inflation Hedge ETF										
		Derivative sets		ial Derivative abilities	Net Market	Collateral				
Counterparty	Option	Total Over the Counter	Option	Total Over the Counter	Value of OTC Derivatives	(Received)/ Pledged	Net Exposure†			
Goldman Sachs	\$ 51,705,965	\$ 51,705,965	\$ -	\$ -	\$ 51,705,965	\$ -	\$ 51,705,965			
Morgan Stanley	31,719,705	31.719.705	_		31,719,705	_	31,719,705			
Nomura	5,620,032	5,620,032	-	-	5,620,032	_	5,620,032			
Total over the counter	\$ 89,045,702	\$ 89,045,702	\$ -	\$ -						

		Financial	Der	ivative		Financi	al D	erivative						
			Assets			Liabilities			Net Market		Collateral			
Counterparty Goldman Sachs	_	Option		Total Over he Counter	0	ption		otal Over e Counter		Value of OTC Derivatives	•	eceived)/ Pledged	_	Net Exposure†
Saciis	\$	945,203	\$	945,203	\$	-	\$	-	. ;	\$ 945,203	\$	-	\$	945,203
Nomura		298,363		298,363		-		-		298,363		-		298,363
Total over the counter	\$	1,243,566	\$	1,243,566	\$		\$							

[†] Net Exposure represents the net receivable/(payable) that would be due from/to the counterparty in the event of default. Exposure from OTC financial derivative instruments can be netted only across transactions governed under the same master agreement with the same legal entity.

DIVIDENDS AND DISTRIBUTIONS TO SHAREHOLDERS — Each Fund has a practice of seeking to pay monthly distributions at a level rate. To help maintain more stable monthly distributions, the distribution paid by a Fund for any particular monthly period may be more or less than the amount of net income actually earned by the Fund during such period. The practice of seeking to pay distributions at a level rate may result in a return of capital to shareholders, which is not taxable but reduces a shareholder's basis in his or her shares, if the Fund's income and gains are not sufficient to support the level rate distribution.

Ordinarily, each Fund typically distributes any net investment income monthly and makes any capital gain distributions once a year (usually in December). Each Fund may make distributions on a more frequent basis. All distributions are recorded on the ex-dividend date.

CASH OVERDRAFT CHARGES — Per the terms of an agreement with Brown Brothers Harriman & Co. ("BBH"), the Funds' Custodian, if a Fund has a cash overdraft on a given day, it will be assessed an overdraft charge of BBH Overdraft Base Rate plus 2.00%. Cash overdraft charges are included in "Interest Expense" on the Statements of Operations.

CREATION UNITS — The Funds issue and redeem Shares at NAV and only in large blocks of Shares (each block of Shares is a Creation Unit of 25,000 Shares, or multiples thereof). In its discretion, the Trust reserves the right to increase or decrease the number of each Fund's shares that constitute a Creation Unit.

Except when aggregated in Creation Units, Shares are not redeemable securities of a Fund. Shares of a Fund may only be purchased or redeemed by certain Authorized Participants. An Authorized Participant is either (i) a broker-dealer or other participant in the clearing process through the Continuous Net Settlement System of the National Securities Clearing Corporation or (ii) a Depository Trust Company participant and, in each case, must have executed a Participant Agreement with the Distributor. Most retail investors will not qualify as Authorized Participants or have the resources to buy and sell whole Creation Units. Therefore, they will be unable to purchase or redeem the Shares directly from a Fund. Rather, most retail investors will purchase Shares in the secondary market with the assistance of a broker and will be subject to customary brokerage commissions or fees when buying or selling Shares. If a Creation Unit is purchased or redeemed for cash, a higher transaction fee may be charged.

The Adviser may adjust the transaction fees from time to time based on actual experience.

CASH AND CASH EQUIVALENTS — Idle cash balances may be swept into various overnight sweep accounts and are classified as cash equivalents on the Statement of Assets and Liabilities. These amounts, at times, may exceed United States federally insured limits. Amounts swept are usually available on the next business day. For that reason, each Fund is subject to custodial risk as a result of (1) holding cash at the Fund's custodian because such cash deposits are unsecured liabilities of the custodian and (2) the custodian, at times, sweeping excess cash to other banks, which would be unsecured liabilities of those other banks.

3. RELATED PARTY TRANSACTIONS

INVESTMENT ADVISORY AGREEMENT — The Adviser serves as investment adviser to each Fund pursuant to an Investment Advisory Agreement between the Trust on behalf of each Fund and the Adviser (the "Agreement"). Under the Agreement, Krane is responsible for reviewing, supervising and administering each Fund's investment program and the general management and administration of the Trust. The Board supervises Krane and establishes policies that Krane must follow in its management activities.

The Agreement requires the Adviser to pay all operating expenses of the Funds, except: (a) interest and taxes (including, but not limited to, income, excise, transaction, transfer and withholding taxes); (b) expenses of the Funds incurred with respect to the acquisition and disposition of portfolio securities and the execution of portfolio transactions, including brokerage commissions and short sale dividend or interest expense; (c) expenses incurred in connection with any distribution plan adopted by the Trust in compliance with Rule 12b-1 under the Investment Company Act, including distribution fees; (d) "Acquired Fund Fees and Expenses" (as defined by Form N-1A under the Investment Company Act); (e) litigation expenses; (f) the compensation payable to the Adviser under the Agreement; (g) compensation and expenses of the Independent Trustees (including any fees of independent legal counsel to the Independent Trustees); and (h) any expenses determined

to be extraordinary expenses by the Board. Under the Agreement, a portion of the premium for the insurance policy, which covers the Trust and Independent Trustees, is treated as an expense of the Independent Trustees.

The Agreement provides that each Fund pays a unitary (or unified) fee to the Adviser for advisory and management services provided to the Funds, subject to the exceptions noted herein. In this context, there exists a risk that a Trust service provider will seek recourse against the Trust if it is not timely paid by Krane for the fees and expenses for which it is responsible, which could materially adversely affect the Funds. Pursuant to the Agreement between the Trust and the Adviser, the Funds pay the Adviser a fee, which is calculated daily and paid monthly, at the following annual rates, based on a percentage of the average daily net assets of each Fund.

	Management
	Fee
Quadratic Interest Rate Volatility and Inflation Hedge ETF	0.99%
Quadratic Deflation ETF	0.99%

Prior to August 1, 2023, Krane contractually agreed to waive its management fee by 0.05% of the Quadratic Deflation ETF's average daily net assets.

The Adviser bears all of its own costs associated with providing these advisory services.

SUB-ADVISORY AGREEMENT — Quadratic serves as the Sub-Adviser to the Funds and is responsible for the day-to-day management of the Funds, subject to the supervision by the Adviser and the Board. For the services Quadratic provides to the Funds, the Adviser pays Quadratic a fee equal to 76% of the sum of: (i) the total gross management fee due to the Adviser from the Fund under the terms of the Advisory Agreement minus (ii) any applicable fee waivers from time to time entered into between the Fund and the Adviser. Under the Sub-Advisory Agreement, the fee will be calculated daily and paid monthly.

DISTRIBUTION AGREEMENT — SEI Investments Distribution Co. (the "Distributor"), a wholly-owned subsidiary of SEI Investments Company, and an affiliate of the Administrator, serves as the Funds' distributor of Creation Units pursuant to a Distribution Agreement. The Distributor does not maintain any secondary market in Fund shares.

The Trust has adopted a Distribution and Service Plan ("Plan") pursuant to Rule 12b-1 under the Investment Company Act. In accordance with the Plan, each Fund is authorized to pay an amount up to 0.25% of its average daily net assets each year for certain distribution-related activities. For the period ended September 30, 2024, no fees were charged under the Plan, since no such fees are currently paid by the Funds and the Board has not currently approved the commencement of any payments under the Plan. Fees would only be charged under the Plan upon approval by the Board.

ADMINISTRATOR, CUSTODIAN AND TRANSFER AGENT — SEI Investments Global Funds Services (the "Administrator") serves as the Funds' Administrator pursuant to an Administration Agreement. BBH serves as the Funds' Custodian and Transfer Agent pursuant to a Custodian and Transfer Agent Agreement.

4. INVESTMENT TRANSACTIONS

For the period ended September 30, 2024, the Funds did not have purchases and sales of investments in securities excluding in-kind transactions, options, long-term U.S. Government and short-term securities.

For the period ended September 30, 2024, in-kind transactions associated with creations and redemptions were:

_	Purchases	 Sales	Re	ealized Gain/ (Loss)
Quadratic Interest Rate Volatility and Inflation Hedge ETF Quadratic Deflation ETF	120,979,013	\$ 164,322,775 5,081,623	\$	(555,966) (2,702,363)

5. TAX INFORMATION

The amount and character of income and capital gain distributions to be paid, if any, are determined in accordance with Federal income tax regulations, which may differ from U.S. GAAP. For example, the income or loss resulting from the Funds' investments in derivatives tied to interest rates is characterized as ordinary income or loss, even though such derivatives may be characterized as capital assets and realized gain (loss) for purposes of U.S. GAAP. As a result, net investment income (loss) and net realized gain (loss) on investment transactions for a reporting period may differ significantly from distributions during such period. These book/tax differences may be temporary or permanent. The permanent difference is income or loss resulting from the Funds' investments in derivatives tied to interest rates that is characterized as ordinary income or loss, even though such derivatives may be characterized as capital assets for purposes of U.S. GAAP. The permanent difference that is credited or charged to Paid-in-Capital and Distributable Earnings is redemption-in-kind transactions. To the extent these differences are permanent in nature, such as redemption in kind transactions and net operating loss, they are charged or credited to distributable earnings (loss) or paid-in capital, as appropriate, in the period that the differences arise.

The tax character of dividends and distributions paid during the years ended March 31, 2024 and March 31, 2023 were as follows:

	Ordinary Income	Long-Term Capital Gain	Return of Capital	Totals
Quadratic Interest Rate Volatility and	I Inflation Hedge E	TF		
2024	\$ -	\$ -	\$31,848,020	\$ 31,848,020
2023	-	-	45,477,586	45,477,586
Quadratic Deflation ETF				
2024	\$ 2,094,154	\$ -	\$ 271,781	\$ 2,365,935
2023	13,991,230	-	-	13,991,230

As of March 31, 2024, the components of tax basis distributable losses were as follows:

	Quadratic Interest Rate Volatility and	
	Inflation Hedge	Quadratic
	ETF	Deflation ETF
Capital Loss Carryforwards	(22,620,861)	(3,535,219)
Qualified Late-Year		
Loss Deferrals	(1,773,513)	(128,750)
Unrealized Depreciation		
on Investments and Foreign		
Currency	(217,462,169)	(11,938,167)
Total Distributable Loss	\$ (241,856,543) \$	(15,602,136)

Qualified late year ordinary and Post-October capital losses represent losses realized from January 1, 2024 through March 31, 2024 and November 1, 2023 through March 31, 2024, respectively, that, in accordance with Federal income tax regulations, the Funds have elected to defer and treat as having arisen in the following fiscal year.

The Funds have capital loss carryforwards as follows:

	Long-Term			
		Loss	Total	
Quadratic Interest Rate Volatility and Inflation Hedge ETF	\$	22,620,861\$	22,620,861	
Quadratic Deflation ETF		3,535,219	3,535,219	

The federal tax cost and aggregate gross unrealized appreciation and depreciation on investments held by the Fund at September 30, 2024, were as follows:

	Federal Tax Cost	Aggregated Gross Unrealized Appreciation	Aggregated Gross Unrealized Depreciation	Net Unrealized Depreciation
Quadratic Interest Rate Volatility				
and Inflation Hedge ETF	\$853,378,679	\$-	\$(151,266,512)	\$(151,266,512)
Quadratic Deflation ETF	28,911,913	31,442	(9,304,498)	(9,273,056)

6. CONCENTRATION OF RISKS

As with all exchange-traded funds ("ETFs"), shareholders of the Funds are subject to the risk that their investment could lose money. Each Fund is subject to certain of the principal risks noted below, any of which may adversely affect a Fund's NAV, trading price, yield, total return and ability to meet its investment objective. A more complete description of principal risks is included in each Fund's prospectus under the heading "Principal Risks".

CASH AND CASH EQUIVALENTS RISK — The Funds may hold cash or cash equivalents. Generally, such positions offer less potential for gain than other investments. Holding cash or cash equivalents, even strategically, may lead to missed investment opportunities. This is particularly true when the market for other investments in which the Funds may invest is rapidly rising. If a Fund holds cash uninvested it will be subject to the credit risk of the depositing institution holding the cash.

DERIVATIVES RISK - The use of derivatives (including swaps, futures, forwards, structured notes and options) may involve leverage, which includes risks that are different from, and greater than, the risks associated with investing directly in a reference asset, because a small investment in a derivative can result in a large impact on a Fund and may cause a Fund to be more volatile. Derivatives may at times be highly illiquid, and a Fund may not be able to close out or sell a derivative at a particular time or at an anticipated price. Derivatives can be difficult to value and valuation may be more difficult in times of market turmoil. There may be imperfect correlation between the derivative and that of the reference asset, resulting in unexpected returns that could materially adversely affect a Fund. Certain derivatives (such as swaps and options) are bi-lateral agreements that expose the Funds to counterparty risk, which is the risk of loss in the event that the counterparty to an agreement fails to make required payments or otherwise comply with the terms of derivative. In that case, the Funds may suffer losses potentially equal to, or greater than, the full value of the derivative if the counterparty fails to perform its obligations. That risk is generally thought to be greater with over-the-counter (OTC) derivatives than with derivatives that are exchange traded or centrally cleared. Counterparty risks are compounded by the fact that there are only a limited number of ways available to invest in certain reference assets and, therefore, there may be few counterparties to swaps or options based on those reference assets. Many derivatives are subject to segregation requirements that require the Funds to segregate the market or notional value of the derivatives, which could impede the portfolio management of the Funds.

The derivative instruments and techniques that the Funds may principally use include:

Options Risk. If a Fund buys an option, it buys a legal contract giving it the right to buy or sell a specific amount of the underlying instrument or swap on the underlying instrument at an agreed-upon price typically in exchange for a premium paid by the Funds. In general, most options on interest rate swaps are "European-style" options, which means that they can only be exercised at the end of the option term. A decision as to whether, when and how to use options involves the exercise of skill and judgment and even a well-conceived option transaction may be unsuccessful because of market behavior or unexpected events. The prices of options can be highly volatile and the use of options can lower total returns.

The options strategies used by Quadratic Deflation ETF may involve writing covered options and are structured as long call spreads, long put spreads or long butterflies. If there is a broad market move, the strategies may not have the same return as a strategy composed of only long options. The Funds will pay a premium for their options strategies and they are structured to limit the potential loss to the Funds to the market value of the options strategy; however, there is no guarantee that this will occur. If an option that a Fund has purchased is never exercised or closed out, the Fund will lose the amount of the premium it paid and the use of those funds.

OTC options generally have more flexible terms negotiated between the buyer and the seller, but the counterparties may be required to post "variation margin" as frequently as daily to reflect any gains or losses in such options contracts. Where, as here, such variation margin is not required to be posted, such instruments are generally subject to greater credit risk and counterparty risk, which is the risk that the other party to the derivative will fail to make required payments or otherwise comply with the terms of the option. Counterparty risk may arise because of market activities and developments, the counterparty's financial condition (including financial difficulties, bankruptcy, or insolvency), or other reasons. OTC instruments also may be subject to greater liquidity risk.

ETF RISK. As ETFs, the Funds are subject to the following risks:

Authorized Participants Concentration Risk. The Funds have a limited number of financial institutions that may act as Authorized Participants. To the extent that Authorized Participants exit the business or are otherwise unable to proceed in creation and redemption transactions with the Fund and no other Authorized Participant is able to step forward to create or redeem, shares of that Fund may be more likely to trade at a premium or discount to NAV and possible face trading halts or delisting. Authorized Participant concentration risk may be heightened for ETFs, such as the Funds, that invest in securities issued by non-U.S. issuers or other securities or instruments that have lower trading volumes.

Premium/Discount Risk. There may be times when the market price of a Fund's shares is more than the NAV intra-day (at a premium) or less than the NAV intra-day (at a discount). As a result, shareholders of that Fund may pay more than NAV when purchasing shares and receive less than NAV when selling Fund shares. This risk is heightened in times of market volatility or periods of steep market declines. In such market conditions, market or stop loss orders to sell Fund shares may be executed at prices well below NAV.

Secondary Market Trading Risk. Investors buying or selling shares in the secondary market will normally pay brokerage commissions, which are often a fixed amount and may be a significant proportional cost for investors buying or selling relatively small amounts of shares. Secondary market trading is subject to bid-ask spreads and trading in a Fund's shares may be halted by the Exchange because of market conditions or other reasons. If a trading halt occurs, a shareholder may temporarily be unable to purchase or sell shares of a Fund. In addition, although the Funds' shares are listed on the Exchange, there can be no assurance that an active trading market for shares will develop or be maintained or that a Fund's shares will continue to be listed.

FIXED INCOME SECURITIES RISK — Investing in fixed income securities subjects the Funds to the following risks:

Credit Risk. Credit risk refers to the possibility that the issuer of a security will not be able to make payments of interest and principal when due. Changes in an issuer's credit rating or the market's perception of an issuer's creditworthiness may also affect the value of an investment in that issuer.

Event Risk. Event risk is the risk that an unexpected event could interfere with an issuer's ability to make timely interest or principal payments or that causes market speculation about the issuer's ability to make such payments, which could cause the credit quality and market value of an issuer's bonds and/or other debt securities to decline significantly.

Interest Rate Risk. Generally, the value of fixed income securities will change inversely with changes in interest rates. As interest rates rise, the market value of fixed income securities tends to decrease. Conversely, as interest rates fall, the market value of fixed income securities tends to increase. This risk will be greater for long-term securities than for short-term securities. The current low interest rate environment increases the risks associated with rising interest rates.

Maturity Risk. The value of the Funds' fixed income investments is also dependent on their maturity. Generally, the longer the maturity of a fixed income security, the greater its sensitivity to changes in interest rates.

HEDGING RISK — The Quadratic Interest Rate Volatility and Inflation Hedge ETF seeks to mitigate (or hedge) the risk associated with the potential impact of a steepening U.S. interest rate curve ("curve risk"), an increase in inflation and inflation expectations, and an increase in interest rate volatility on the performance of U.S. government bonds. The Quadratic Deflation ETF seeks to mitigate (or hedge) the risk associated with the potential impact of a flattening or inverting U.S. interest rate curve ("curve risk"), deflation and deflationary expectations on the performance of U.S. government bonds.

Neither of the Funds seek to mitigate credit risk, non-curve interest rate risk, or other factors influencing the price of U.S. government bonds, which factors may have a greater impact on the bonds' returns than the U.S. interest rate curve or inflation. Further, there is no guarantee that the Funds' investments will eliminate or mitigate curve risk, inflation (deflation) risk or the potential impact of interest rate volatility on long positions in U.S. government bonds. If interest rates rise or fall in parallel within the U.S. interest rate curve, the Funds will not be hedged.

In addition, for the Quadratic Interest Rate Volatility and Inflation Hedge ETF, when the U.S. interest rate curve flattens or inverts, the Fund's investments in options may lose value or end up worthless. Under such circumstances, the Fund will generally underperform a portfolio comprised solely of U.S. government bonds (without the options owned by the Fund). In a flattening or inverted curve environment, the Fund's hedging strategy could result in disproportionately larger losses in the Fund's options as compared to gains or losses in its U.S. government bond positions attributable to interest rate changes. There is no guarantee that the Fund will have positive returns, even in environments of sharply rising inflation rates in which the Fund's options might be expected to mitigate the effects of such rises. The Fund will incur expenses when entering into positions in rate-linked options. Moreover, to the extent that curve risk has been priced into the U.S. government bonds owned by the Fund, the Fund will underperform other investments even during periods of curve steepening.

In addition, for the Quadratic Deflation ETF when the U.S. interest rate curve steepens, the Fund's investments in options may lose value or end up worthless. Under such circumstances, the Fund will generally underperform a portfolio comprised solely of U.S. government bonds (without the options owned by the Fund). In a steepening curve environment, the Fund's hedging strategy could result in disproportionately larger losses in the Fund's options as compared to gains or losses in its U.S. government bond positions attributable to interest rate changes. There is no guarantee that the Fund will have positive returns, even in environments of sharply declining inflation rates. The Fund will incur expenses when entering into positions in rate-linked options. Moreover, to the extent that curve risk has been priced into the U.S. government bonds owned by the Fund, the Fund will underperform other investments even during periods of curve flattening.

HIGH PORTFOLIO TURNOVER RISK — The Funds may incur high portfolio turnover rates, which may increase the Funds' brokerage commission costs and negatively impact the Funds' performance. Such portfolio turnover also may generate net short-term capital gains.

INVESTMENT IN INVESTMENT COMPANIES RISK — When a Fund invests in other investment companies (or funds), it will indirectly be exposed to the risks of such funds' investments. Moreover, a Fund will incur its pro rata share of such funds' expenses. Additionally, investments in ETFs are subject to ETF Risk.

LARGE SHAREHOLDER RISK — To the extent a large number of shares of a Fund is held by a single shareholder or a small group of shareholders, the Fund is subject to the risk that redemption by those shareholders of all or a large portion of their shares will adversely affect the Fund's performance by forcing the Fund to sell securities, potentially at disadvantageous prices, to raise the cash needed to satisfy such redemption requests. This risk may be heightened during periods of declining or illiquid markets, or to the extent that such large shareholders have short investment horizons or unpredictable cash flow needs. Such redemptions may also increase transaction costs and/or have adverse tax consequences for remaining shareholders.

LIQUIDITY RISK — The Funds' investments are subject to liquidity risk, which exists when an investment is or becomes difficult or impossible to purchase or sell at an advantageous time and price. Liquidity risk may be the result of, among other things, market turmoil, the reduced number and capacity of traditional market participants, or the lack of an active trading market. Markets for securities or financial instruments could be disrupted by a number of events, including, but not limited to, an economic crisis, natural disasters, new legislation or regulatory changes inside or outside the U.S. Liquid investments may become less liquid after being purchased by a Fund, particularly during periods of market stress. In addition, if a transaction is particularly large or if the relevant market is or becomes illiquid, it may not be possible to initiate a transaction or liquidate a position, which may cause a Fund to suffer significant losses and difficulties in meeting redemptions. If a number of securities held by a Fund stop trading, it may have a cascading effect and cause a Fund to halt trading. Volatility in market prices will increase the risk of a Fund being subject to a trading halt.

MANAGEMENT RISK — The Funds are actively-managed and may not meet their investment objectives based on the Sub-Adviser's success or failure to implement investment strategies for the Funds. The Sub-Adviser's evaluations and assumptions regarding investments, interest rates, inflation, and other factors may not successfully achieve the Funds' investment objective given actual market conditions.

MARKET RISK — The values of the Funds' holdings could decline generally or could underperform other investments. In addition, there is a risk that policy changes by the U.S. Government, Federal Reserve, and/or other government actors could cause volatility in global financial markets and negative sentiment, which could have a negative impact on a Fund and could result in losses. Geopolitical and other risks, including environmental and public health risks may add to instability in world economies and markets generally. Changes in value may be temporary or may last for extended periods. Further, the Funds are susceptible to the risk that certain investments may be difficult or impossible to sell at a favorable time or price. Market developments may also cause a Funds' investment to become less liquid and subject to erratic price movements.

NON-DIVERSIFIED FUND RISK — Because the Funds are non-diversified and may invest a greater portion of their assets in fewer issuers than a diversified fund, changes in the market value of a single portfolio holding could cause greater fluctuations in a Fund's share price than would occur in a diversified fund. This may increase a Fund's volatility and cause the performance of a single portfolio holding or a relatively small number of portfolio holdings to have a greater impact on the Fund's performance.

RATE-LINKED DERIVATIVES INVESTMENT RISK — The Funds exposure to derivatives tied to interest rates subjects the Funds to greater volatility than investments in traditional securities, such as stocks and bonds. Investing in derivatives tied to interest rates, including through options tied to the shape of the U.S. interest rate curve, can be extremely volatile. The value of such investments

may fluctuate rapidly based on a variety of factors, including overall market movements; economic events and policies; changes in interest rates or inflation rates; changes in monetary and exchange control programs; war; acts of terrorism; natural disasters; and technological developments.

The Quadratic Interest Rate Volatility and Inflation Hedge ETF is expected to benefit from the options it holds if the U.S. interest rate curve steepens during the time period in which the Fund holds the options. However, if the U.S. interest rate curve flattens or inverts, the Fund will lose money on the options, up to the amount invested in option premiums, and underperform an otherwise identical bond fund that had not used such options. Rate-linked derivatives may lose money if interest rates change in a manner not anticipated by the Sub-Adviser. An increase in interest rates may cause the value of securities held directly or indirectly by the Fund to decline to the extent that the increase is not linked to a steepening of the U.S. interest rate curve or the Fund's hedging strategy is not effectively implemented. Even if the Fund is hedged against losses due to interest rate increases linked to U.S. interest rate curve steepening, outright interest rate increases may lead to heightened volatility in the fixed-income markets and may positively affect the value of the Fund's options while negatively impacting the Fund's investments in TIPS. There can be no assurance that the Fund's interest-rate linked options will accurately deliver positive returns if inflation experienced in the United States or the rate of expected future inflation reflected in the prices and yields of bonds held by the Fund rises. The Fund could lose money on the options held by the Fund, and the present value of the Fund's portfolio investments could decrease if inflation increases. These interest rate-linked options may also cause the Fund's net asset value and returns to be more volatile and expose the Fund to increased counterparty risk. Fluctuations in the steepness of the U.S. interest rate curve or the price of the options owned by the Fund could materially adversely affect an investment in the Fund. The Fund's investments in options are not intended to mitigate duration and credit risk or other factors influencing the price of U.S. government bonds, which may have a greater impact on the bonds' returns than curve risk. Moreover, to the extent that curve risk has been priced into the government bonds owned directly or indirectly by the Fund, the Fund could underperform other investments even during inflationary periods. There is no guarantee that the Fund will have positive performance even in environments of sharply rising inflation. There is no guarantee that the Fund will be able to successfully mitigate inflation risk or that bond values and interest rates will match changes in inflation rates.

The Quadratic Deflation ETF is expected to benefit from the options it holds if the U.S. interest rate curve flattens or inverts during the time period in which the Fund holds the options. However, if the U.S. interest rate curve steepens, the Fund will lose money on the options, up to the amount invested in option premiums, and underperform an otherwise identical bond fund that had not used such options. Rate-linked derivatives may lose money if interest rates change in a manner not anticipated by the Sub-Adviser. An increase in interest rates may cause the value of securities held directly or indirectly by the Fund to decline to the extent that the increase is not linked to a flattening or inverting of the U.S. interest rate curve or the Fund's hedging strategy is not effectively implemented. Even if the Fund is hedged against losses due to interest rate increases linked to U.S. interest rate curve flattening or inverting, outright interest rate increases may lead to heightened volatility in the fixed-income markets and may positively affect the value of the Fund's options while negatively impacting the Fund's investments in Treasuries. There can be no assurance that the Fund's interest-rate linked options will accurately deliver positive returns if deflation experienced in the United States or the rate of expected future inflation reflected in the prices and yields of bonds held by the Fund declines. The Fund could lose money on the options held by the Fund, and the present value of the Fund's portfolio investments could decrease if deflation occurs. These interest rate-linked options may also cause the Fund's net asset value and returns to be more volatile and expose the Fund to increased counterparty risk. Fluctuations in the steepness of the U.S. interest rate curve or the price of the options owned by the Fund could materially adversely affect an investment in the Fund. The Fund's investments in options are not intended to mitigate duration and credit risk or other factors influencing the price of U.S. government bonds, which may have a greater impact on the bonds' returns than curve risk. Moreover, to the extent that curve risk has been priced into the government bonds owned directly or indirectly by the Fund, the Fund could underperform other investments even during deflationary periods. There is no guarantee that the Fund will have positive performance even in environments of sharply declining inflation. There is no guarantee that the Fund will be able to successfully mitigate deflation risk or that bond values and interest rates will match changes in inflation rates.

RETURN OF CAPITAL DISTRIBUTIONS FROM THE FUND REDUCE THE TAX BASIS OF FUND SHARES — Historically, a portion of the Funds' distributions have been treated as a return of capital for tax purposes. Return of capital distributions are not taxable income to you but reduce your tax basis in your shares of a Fund. Such a reduction in tax basis will result in larger taxable gains and/or lower tax losses on a subsequent sale of shares of a Fund. There is no guarantee that the character of the Funds' distributions will be similar in the future.

TAX RISK — To qualify for the favorable U.S. federal income tax treatment accorded to a regulated investment company ("RIC") under the Internal Revenue Code of 1986, as amended (the "Code"). each Fund must satisfy certain income, asset diversification and distribution requirements each year, Among other requirements, each Fund must derive at least 90% of its gross income each taxable year from certain qualifying sources of income and the Fund's assets must be diversified so that at least 50% of the value of the Fund's total assets is represented by cash and cash items, U.S. government securities, securities of other RICs, and other securities, subject to certain other limitations (see the "Taxes" section in the SAI for additional information). The Funds' investments in certain rate-linked derivative instruments (such as rate-linked options) may generate income that is not qualifying income and such investments may not be treated as investments in "securities" for purposes of the asset diversification requirement. The Funds will also need to manage their exposure to derivatives counterparties for purposes of satisfying the diversification test. If a Fund were to fail to meet the qualifying income test or asset diversification test and fail to qualify as a RIC, it would be taxed in the same manner as an ordinary corporation, and distributions to its shareholders would not be deductible by the Fund in computing its taxable income, which would adversely affect the Fund's performance. The failure by the Fund to qualify as a RIC would have significant negative tax consequences to Fund shareholders and would significantly and adversely affect a shareholder's return on its investment in the Fund. Under certain circumstances, the Fund may be able to cure a failure to meet the qualifying income test or asset diversification test if such failure was due to reasonable cause and not willful neglect, but to do so the Fund may incur significant fund-level taxes, which would effectively reduce (and could eliminate) the Fund's returns.

TIPS RISK — U.S. Treasury Inflation-Protected Securities ("TIPS") are debt instruments issued by the by the United States Department of the Treasury. The principal of TIPS increases with inflation and decreases with deflation, as measured by the Consumer Price Index ("CPI"). When TIPS mature, investors are paid the adjusted principal or original principal, whichever is greater. Interest payments on TIPS are unpredictable and will fluctuate as the principal and corresponding interest payments are adjusted for inflation. Inflation-indexed bonds generally pay a lower nominal interest rate than a comparable non-inflation-indexed bond. There can be no assurance that the CPI will

accurately measure the real rate of inflation in the prices of goods and services. Any increases in the principal amount of TIPS will be considered taxable ordinary income, even though the Fund or applicable underlying ETF will not receive the principal until maturity. As a result, the Fund may make income distributions to shareholders that exceed the cash it receives. In addition, TIPS are subject to credit risk, interest rate risk, and maturity risk.

U.S. GOVERNMENT OBLIGATIONS RISK — Obligations of U.S. Government agencies and authorities receive varying levels of support and may not be backed by the full faith and credit of the U.S. Government, which could affect a Fund's ability to recover should they default. No assurance can be given that the U.S. Government will provide financial support to its agencies and authorities if it is not obligated by law to do so. Additionally, market prices and yields of securities supported by the full faith and credit of the U.S. government or other countries may decline or be negative for short or long periods of time.

VALUATION RISK — Independent market quotations for certain investments held by the Funds may not be readily available, and such investments may be fair valued or valued by a pricing service at an evaluated price. These valuations involve subjectivity and different market participants may assign different prices to the same investment. As a result, there is a risk that a Fund may not be able to sell an investment at the price assigned to the investment by the Fund.

7. INDEMNIFICATIONS

In the normal course of business, the Funds enter into contracts that provide general indemnifications. The Funds' maximum exposure under these arrangements is dependent on future claims that may be made against the Funds and, therefore, cannot be established; however, based on experience, the risk of loss from such claims is considered remote.

8. SUBSEQUENT EVENTS

The Funds have evaluated the need for additional disclosures and/or adjustments resulting from subsequent events. Based on this evaluation, no additional disclosures and/or adjustments were required to the financial statements as of the date the financial statements were issued.

Approval of the Existing Advisory Agreement and Sub-Advisory Agreement (Form N-CSRS Item 11) (Unaudited)

At a meeting held on May 22-23, 2024, the Board of Trustees (the "Board") of KraneShares Trust (the "Trust"), including a majority of the Trustees who are not "interested persons" of the Trust, as that term is defined in the Investment Company Act of 1940, as amended (the "Independent Trustees"), approved renewal of:

- the existing investment advisory agreement (the "KFA Agreement") between Krane Funds Advisors, LLC ("Krane") and the Trust on behalf of each of the following separate series of the Trust (collectively, the "Funds"):
 - Quadratic Interest Rate Volatility and Inflation Hedge ETF ("IVOL"); and
 - · Quadratic Deflation ETF ("BNDD"); and
- the existing sub-advisory agreement (the "Sub-Advisory Agreement") between Quadratic Capital Management LLC ("Quadratic" or "Sub-Adviser") and Krane, on behalf of IVOL and BNDD.

The Sub-Advisory Agreement and the KFA Agreement are collectively referred to as the "Agreements."

In advance of the meeting, and at a separate meeting of the Independent Trustees in executive session held on May 22, 2024, the Board received and considered information provided by Krane in response to the Independent Trustees' written requests relating to the Board's consideration of the KFA Agreement with respect to each of the Funds. The Board also considered information provided by the Sub-Adviser in response to a separate written request relating to the Board's consideration of the Sub-Advisory Agreement.

The Board considered that its evaluation process with respect to Krane and the Sub-Adviser is an ongoing one, and the Board considers information at each of its regularly scheduled meetings related to, among other matters, the services provided to each Fund by Krane and the Sub-Adviser. The Board also receives additional information from Krane outside of the regularly scheduled Board meetings, including at executive sessions held by the Independent Trustees.

In evaluating the Agreements with respect to each Fund, the Board considered, among other matters: (1) the nature, extent, and quality of the services provided to the Fund by Krane and the Sub-Adviser; (2) the compensation paid by the Fund under the KFA Agreement; (3) the costs of the services provided by Krane and the profitability of Krane with respect to its relationship with the Fund; (4) the extent to which economies of scale could be realized as the Fund grows and whether the unitary fee charged to the Fund under the KFA Agreement will enable investors in the Fund to share in any such economies of scale; and (5) other benefits Krane and the Sub-Adviser receive from their respective relationships with the Funds.

A. Nature, Extent and Quality of Services

Based on written and oral reports received by the Board prior to and at the May 22, 2024 executive session of the Independent Trustees and the May 22-23, 2024 meeting of the Board, the Board considered the nature, quality, and extent of the overall services provided by Krane and the Sub-Adviser under the Agreements. The Board considered the responsibilities of Krane with respect to each Fund under the KFA Agreement, including its obligation to oversee the services provided by the Sub-Adviser. The Board also discussed the nature, quality and extent of services provided by Quadratic under the Sub-Advisory Agreement.

Approval of the Existing Advisory Agreement and Sub-Advisory Agreement (Form N-CSRS Item 11) (Unaudited) (continued)

The KFA Agreement

- The Board took note of the qualifications, background and responsibilities of Krane's senior personnel charged with oversight of the Sub-Adviser.
- The Board recognized that Krane has invested and continues to invest significant time and
 effort in structuring the Trust. The Board noted that Krane, together with the Sub-Adviser, is
 responsible for assessing the market appeal and the investment strategy of each Fund. The
 Board considered the entrepreneurial risk assumed by Krane with respect to the Trust.
- The Board also took note that Krane had recommended the termination of several underperforming series of the Trust during the prior calendar year, eliminating the need for Krane personnel to manage investments, operations and compliance for such series.
- The Board considered that Krane is responsible for arranging and overseeing service providers for the Trust
- The Board noted that Krane continues to evaluate its existing compliance and operational staff, as well as its investment personnel, and that Krane continually seeks to hire and retain qualified and experienced staff in these areas and to invest in additional resources as its business continues to grow. The Board noted the increase in compliance and operational personnel at Krane and Krane's investment in technology to facilitate oversight of various compliance matters.
- The Board considered the financial condition of Krane and noted that Krane is a subsidiary in a larger family of investment management firms with significant resources.

The Sub-Advisory Agreement

- The Board took note of the qualifications and experience of Quadratic's chief investment officer, noting her considerable expertise in managing exposures to interest rates and portfolios of over-the-counter options.
- The Board considered Quadratic's involvement in developing the investment strategy of both IVOL and BNDD and marketing such funds to potential institutional investors.
- The Board noted that Quadratic has made a significant investment in developing proprietary technology for managing portfolios such as IVOL and BNDD, and that IVOL and BNDD had each performed consistent with Quadratic's expectations over the last year. The Board noted that there are very few competitors to either IVOL or BNDD.
- The Board considered that IVOL and BNDD provide retail investors with access to OTC interest rate options, which otherwise are generally available only to accredited or qualified investors in private funds.
- The Board considered the financial condition of Quadratic and considered the current organizational structure.

B. Investment Performance

The Board noted that it considers the performance of each Fund versus an identified Morningstar peer group at each regular meeting of the Board. At the Meeting, the Board considered each Fund's performance versus its Morningstar peer group, as well as a secondary custom peer group curated

Approval of the Existing Advisory Agreement and Sub-Advisory Agreement (Form N-CSRS Item 11) (Unaudited) (continued)

to better reflect the strategy of a particular Fund. The Board noted the limitations of comparisons versus such large and undifferentiated peer groups, considering that the Funds offer shareholders access to unique investment opportunities.

The Board noted that the Funds are actively managed, and it considered that the performance of each actively managed Fund relative to its respective peer group is an appropriate measurement of performance.

The Board noted the following with respect to the performance of each Fund relative to its respective identified peer groups:

IVOL: The Board noted that IVOL ranks in the bottom decile against both its primary and secondary Morningstar peer groups for the 1- year, 3-year and since inception periods. The Board recognized that the primary Morningstar peer group includes only passive ETFs holding Treasury Inflation-Protected Securities, rather than actively managed ETFs with exposure to OTC interest rate options, such as IVOL. The Board noted that IVOL's relative underperformance was due to the over-the-counter ("OTC") option portion of the portfolio detracting from overall results, as the yield curve inverted. The Board also noted that, with respect to the secondary peer group, IVOL's underperformance resulted from the makeup of the peer group, which includes a significant percentage of long-short and managed futures ETFs that benefited from the risk on environment over the period.

BNDD: The Board noted that BNDD ranked in the top quartile for performance over the 1-year and since inception period when compared to its primary Morningstar peer group of passive government bond ETFs. When compared to the secondary peer group, BNDD underperformed because the peer group captures liquid alternative mutual funds and actively managed ETFs, many of which benefited from the risk on environment over the period.

C. Compensation

The Board considered that, pursuant to the KFA Agreement, Krane has agreed to a unitary advisory fee arrangement for each Fund. Under the unitary fee arrangement, Krane is responsible for paying most of the expenses incurred by a Fund, including those of its principal service providers and Sub-Adviser. The Board considered the information provided by Krane regarding the amounts it pays to the Funds' service providers under the unitary fee arrangement. The Board reviewed and considered the fees paid by each Fund in light of the nature, quality and extent of the services provided or obtained by Krane. The Board also considered the net expense ratios of the Funds compared to those of their Morningstar peer groups.

The Board noted that the management fees paid by the Funds are higher than the median management fee within their respective primary Morningstar peer groups but in the bottom quartile when compared to their respective secondary Morningstar peer groups. The Board considered that the primary Morningstar peer groups for the Funds do not reflect the unique exposure and thematic approach of the Funds and considered that the Funds are competitively priced when evaluated against an actively managed peer group seeking to provide uncorrelated returns to more traditional investment options. The Board considered that Krane applies a methodical and consistent approach to pricing the Funds and conducts significant competitive research with respect to such pricing. The Board considered that the Funds offer unique investment exposure for investors in U.S. registered funds and considered the operational costs incurred by Krane under the unitary fee structure. The Board also considered the effect of each Fund's assets under management on its net expense ratio.

Approval of the Existing Advisory Agreement and Sub-Advisory Agreement (Form N-CSRS Item 11) (Unaudited) (continued)

Although the Board received information regarding the fees paid to the Sub-Adviser under the Sub-Advisory Agreement, the Board noted the arm's-length nature of the relationship between Krane and the Sub-Adviser with respect to the negotiation of sub-advisory fee rates. The Board also considered that Krane (and not the Funds) pays the Sub-Adviser's fees.

D. Costs and Profitability

The Board reviewed a report of fund-by-fund profitability prepared by Krane. The Board noted that it had retained an independent third-party to review Krane's profitability methodology and that it had the opportunity to discuss with the consultant Krane's profitability methodology and the consultant's views regarding the level of profitability reported by Krane versus the limited amount of publicly available information regarding the profitability of other closely held registered investment advisers.

The Board also considered that, although Krane is profitable, it was not making a profit from its relationship with all of the series of the Trust under the KFA Agreement, including the Funds. The Board considered Krane's commitment to the success of each of the Funds and the use of a unitary fee structure under which Krane bears the risk if the Funds' expenses increase or if a Fund's assets fail to increase to a level sufficient to cover such expenses. The Board recognized that the volatility in asset flows experienced by the Trust overall can directly and materially affect Krane's profitability.

The Board considered the effect of each Fund's assets under management on the potential profitability of such Fund under the unitary fee structure in light of the costs associated with the personnel, systems and equipment necessary to manage the Fund and to meet the regulatory and compliance requirements of the SEC and other regulatory bodies, as well as other expenses Krane pays in accordance with the KFA Agreement.

The Board did not consider information regarding the costs of services provided or profits realized by the Sub-Adviser from its relationships with the Funds, noting the arm's-length nature of the relationship between Krane and the Sub-Adviser with respect to the negotiation of the sub-advisory fee rate on behalf of each Fund. The Board considered that Krane, and not the Funds, is responsible for paying the sub-advisory fees under the Sub-Advisory Agreement.

E. Other Benefits

The Board considered the extent to which Krane could derive ancillary benefits from the Funds' operations. The Board acknowledged that neither Krane nor Quadratic engage or plan to engage in soft dollar transactions on behalf of IVOL or BNDD, and that neither IVOL nor BNDD participates in the Trust's securities lending program. The Board did not observe any other potential benefits to be realized by Krane from its relationship with the Funds.

F. Economies of Scale


The Board considered that each Fund is managed pursuant to a unitary fee advisory agreement, pursuant to which Krane bears all of the Fund's expenses until it gathers sufficient assets under management to, in effect, pay its own costs. As a result, the Board observed, Krane typically subsidizes each Fund for a period of time following its inception. The Board also considered that Krane continues to reinvest a significant portion of its profits in its business, including through the addition of compliance and operations personnel and investment in new compliance systems, and


Approval of the Existing Advisory Agreement and Sub-Advisory Agreement (Form N-CSRS Item 11) (Unaudited) (concluded)


that any economies of scale are shared with the Funds in this manner. The Board determined to continue monitoring for potential economies of scale, but concluded that, at present, they were not a material factor for the Board to consider in connection with the renewal of the KFA Agreement.

G. Conclusion

The Board did not identify any single factor as being of paramount importance to its review, and different Trustees may have given different weight to different factors in their review of the Agreements. The Board reviewed a memorandum from Independent Trustee counsel and met separately with Independent Trustee counsel to discuss the information provided by Krane and Quadratic, as well as the legal standards and judicial precedent applicable to its consideration of the Agreements. The Board noted that, as in the past, it will continue to monitor the Funds at its regular meetings, during executive sessions of the Independent Trustees and outside of the Board meetings. Based on its review, including consideration of each of the factors referenced above, the Board determined, in the exercise of its reasonable business judgment, that the advisory arrangements, as outlined in the Agreements, were reasonable in light of the factors considered by the Board.









KraneShares Trust:

280 Park Avenue 32nd Floor New York, NY 10017 1-855-857-2638 http://kfafunds.com

For inquires specific to The Quadratic Interest Rate Volatility and Inflation Hedge ETF and Quadratic Deflation ETF +1-833-IVOL-ETF (+1-833-486-5383) https://www.ivoletf.com

1-888-BNDD-007 (1-888-263-3007) https://www.bnddetf.com

Investment Adviser: Krane Funds Advisors, LLC 280 Park Avenue 32nd Floor

New York, NY 10017

Investment Sub-Adviser:

Quadratic Capital Management LLC 39 Lewis Street, 4th Floor Greenwich, CT 06830

Distributor:

SEI Investments Distribution Co. One Freedom Valley Drive Oaks, PA 19456

Administrator:

SEI Investments Global Funds Services One Freedom Valley Drive Oaks, PA 19456

Independent Registered Public Accounting Firm:

KPMG LLP 1601 Market Street Philadelphia, PA 19103



KraneShares Trust: 280 Park Avenue, 32nd Floor New York, NY 10017